

MEGA AMANAH LINK FIXED INCOME FUND

Bloomberg Link: https://www.bloomberg.com/quote/MEGAAFF:IJ

Investment Objectives

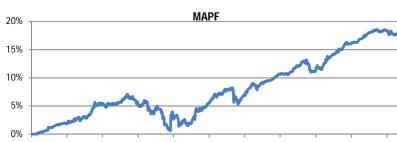
Obtain a stable and sustainable investment value growth by trying to maintain investment value, through investment in sharia fixed income securities (sukuks or sharia fixed income mutual funds) and sharia money market securities.

_	Investment Policy					
t	Sukuks / Fixed Income Mutual Funds	80% - 100%				
	Sharia Money Market	0% - 20%				

About PFI Mega Life

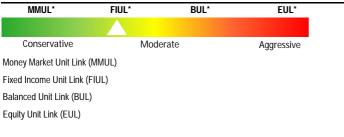
Established in 2011, PT PFI Mega Life Insurance is a newly structured joint venture life insurance company which combines the global expertise of Prudential Financial Inc with the local market network of CT Corpora. PFI Mega Life offers an array of life insurance products which cater to a wide range of customers, from large entities to individuals.

Since Inception Performance



Dec-16 May-17 Oct-17 Mar-18 Aug-18 Jan-19 Jun-19 Nov-19 Apr-20 Sep-20 Feb-21

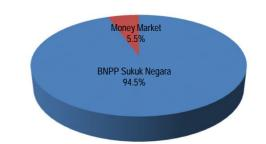




Top Holdings in Portfolio (Alphabetical Order)

:h	1. PBS012	4. PBS026
fe	2. PBS017	5. PBS027
	3. PBS019	

Assets Allocation



Unit Link Information

Inception Date	December 14, 2016			
Unit Link Type	Sharia Fixed Income			
Assets Under Management	1,007,602,247.78			
Total Unit Issued	856,616.62			
Custodian Bank	CIMB Niaga			
NAV / Unit	1,176.26			
Currency	Rupiah			
Management Fee Max.	1.50% p.a.			
Custodian Fee Max.	0.25% p.a.			

Investment Risks

- Risk of deteriorating economic and political conditions.

- Risk of decrease in investment value.
- Risk of liquidity.Risk of dissolution and liquidation.

Historical Performance

1 Month	3 Months	6 Months	YTD	1 Year	3 Years	Since Inception	2020
-0.43%	-0.76%	1.14%	-0.76%	5.79%	11.90%	17.63%	6.78%
-0.19%	-1.24%	3.16%	-1.24%	11.06%	18.14%	30.24%	10.57%
-0.23%	0.48%	-2.02%	0.48%	-5.27%	-6.24%	-12.61%	-3.79%
-0.14%	-0.50%	4.00%	-0.50%	13.24%	26.48%	44.45%	13.50%
-0.29%	-0.25%	-2.86%	-0.25%	-7.45%	-14.58%	-26.82%	-6.72%
	-0.43% -0.19% -0.23% -0.14%	-0.43% -0.76% -0.19% -1.24% -0.23% 0.48% -0.14% -0.50%	-0.43% -0.76% 1.14% -0.19% -1.24% 3.16% -0.23% 0.48% -2.02% -0.14% -0.50% 4.00%	-0.43% -0.76% 1.14% -0.76% -0.19% -1.24% 3.16% -1.24% -0.23% 0.48% -2.02% 0.48% -0.14% -0.50% 4.00% -0.50%	-0.43% -0.76% 1.14% -0.76% 5.79% -0.19% -1.24% 3.16% -1.24% 11.06% -0.23% 0.48% -2.02% 0.48% -5.27% -0.14% -0.50% 4.00% -0.50% 13.24%	-0.43% -0.76% 1.14% -0.76% 5.79% 11.90% -0.19% -1.24% 3.16% -1.24% 11.06% 18.14% -0.23% 0.48% -2.02% 0.48% -5.27% -6.24% -0.14% -0.50% 4.00% -0.50% 13.24% 26.48%	-0.43% -0.76% 1.14% -0.76% 5.79% 11.90% 17.63% -0.19% -1.24% 3.16% -1.24% 11.06% 18.14% 30.24% -0.23% 0.48% -2.02% 0.48% -5.27% -6.24% -12.61% -0.14% -0.50% 4.00% -0.50% 13.24% 26.48% 44.45%

Notes: *. Sharia Fixed Income Fund Index (SFFI) ; **. 85% IGSIX + 15% IDR 1Mo TD Rate Net

Disclaimer

This report is prepared by PT PFI Mega Life Insurance for informational purposes only and can not be used or used as a basis for offering or selling. This report is based on the circumstances that have occurred and has been carefully prepared by PT PFI Mega Life Insurance even though PT PFI Mega Life Insurance does not guarantee the accuracy or completeness of the report. PT PFI Mega Life Insurance and its officers or employees shall not be liable for any direct or indirect losses arising from any use of this report. Past performance does not reflect future performance. Prospective Investors must understand the risks of investing in Unit Link (Capital Market), therefore prospective Investors must read and understand the contents of Policy/Brochure before deciding to invest.

PT PFI MEGA LIFE INSURANCE

Jl. T.B. Simatupang Kav. 88, Pasar Minggu, Jakarta Selatan 12520 Phone +62 21 50812100, Fax. +62 21 50812121



FUND FACT SHEET

March 31, 2021

SHARIA FIXED INCOME UNIT LINK